

Revision 0.50

SINGLE FREQUENCY LASER DIODES mini ECDL Laser



7	

General Product Information

Product	Application
852 nm mini-ECDL Laser	Spectroscopy (Cs D2 line)
with hermetic 14-Pin Butterfly Housing (RoHS compliant)	Metrology
including Monitor Diode, Thermoelectric Cooler and Thermistor	Quantum Technology
with integrated Beam Collimation	



Absolute Maximum Ratings

Parameter	Symbol	Unit	min	typ	max
Storage Temperature	T _S	°C	-40		85
Operational Temperature at Case	T_{C}	°C	-40		85
Operational Temperature at Laser Chip	T_{LD}	°C	0		55
Forward Current	I _F	mA			200
Reverse Voltage	V_R	V			2
Output Power	P_{opt}	mW			100
TEC Current	I _{TEC}	А			1.1
TEC Voltage	V_{TEC}	V			2.8

Measurement Conditions / Comments

Stress in excess of one of the Absolute Maximum Ratings may damage the laser. Please note that a damaging optical power level may occur although the maximum current is not reached. These are stress ratings only, and functional operation at these or any other conditions beyond those indicated under Recommended Operational Conditions is not implied.

Recommended Operational Conditions

Parameter	Symbol	Unit	min	typ	max
Operational Temperature at Case	T_{case}	°C	-20		65
Operational Temperature at Laser Chip	T_{LD}	°C	0		50
Forward Current	I _F	mA			180
Output Power	P_{opt}	mW	20		80

Measurement Conditions / Comments
measured by integrated Thermistor

Characteristics at T_{LD} = 25° C at BOL

Parameter	Symbol	Unit	min	typ	max
Center Wavelength	λ_{C}	nm	851	852	853
Target Wavelength	λ_{T}	nm		852.35	
Linewidth (FWHM)	Δλ	kHz		100	300
Mode-hop free Tuning Range	$\Delta \lambda_{\text{tune}}$	pm		15	
Sidemode Supression Ratio	SMSR	dB	30	40	
Temperature Coefficient of Wavelength	dλ / dT	nm / K		0.008	
Current Coefficient of Wavelength	dλ / dl	nm / mA		0.001	

Measurement Conditions / Comments
reached within T_{LD} = 0 ° 50° C
A linewidth below 100kHz was measured in the time scale of 1 ms
By current tuning, at target wavelength
$P_{opt} = 80 \text{ mW}$

Revision 0.50

SINGLE FREQUENCY LASER DIODES mini ECDL Laser





Characteristics at 1	T _{LD} = 25° C a	t BOL				cont'd
Parameter		Symbol	Unit	min	typ	max
Laser Current @ P _{opt} =	80 mW	LD	mA			180
Slope Efficiency		η	W/A	0.6	0.8	1
Threshold Current		\mathbf{I}_{th}	mA			70
Divergence parallel	(1/e ²)	$\Theta_{ }$	mrad		2	
Divergence perpendicular	(1/e ²)	Θ_{\perp}	mrad		2	
Beam Diameter horizontal	(1/e ²)	d	mm		1.0	1.2
Beam Diameter vertical	(1/e ²)	d_{\bot}	mm		0.8	1.2
Degree of Polarization		DOP	%		90	

Measurement Conditions / Comments
Threshold current may drift, no violation of the max. Value
parallel to the base plate of the housing (see p. 3)
perpendicular to base plate of the housing (see p. 3)
parallel to the base plate of the housing (see p. 3)
perpendicular to base plate of the housing (see p. 3)
$P_{\rm opt} = 80$ mW; E field parallel to the base plate

Symbol	Unit	min	typ	max
I _{mon} / P _{opt}	μΑ/mW	10		400
		Symbol Unit I _{mon} / P _{opt} µA/mW	·	, ,,

Meas	urement Conditions / Comments
$U_R =$	5 V

Parameter	Symbol	Unit	min	typ	max
Current	I _{TEC}	А		0.4	
Voltage	U_TEC	V		1.3	
Power Dissipation (total loss at case)	P _{loss}	W		0.5	
Temperature Difference	ΔΤ	K			50

Measurement Conditions / Comments						
$P_{opt} = 80 \text{ mW}, \Delta T = 20 \text{ K}$						
$P_{opt} = 80 \text{ mW}, \Delta T = 20 \text{ K}$						
$P_{opt} = 80 \text{ mW}, \Delta T = 20 \text{ K}$						
$P_{opt} = 80 \text{ mW}, \Delta T = Tcase - TLD $						

`	<i>,</i>				
Parameter	Symbol	Unit	min	typ	max
Resistance	R	kΩ		10	
Beta Coefficient	β			3892	
Steinhart & Hart Coefficient A	А			1.1293 x 10	-3
Steinhart & Hart Coefficient B	В			2.3410 x 10	-4
Steinhart & Hart Coefficient C	C			8.7755 x 10	-8

Thermistor (Standard NTC Type)

Measurement Conditions / Comments					
$T_{LD} = 25^{\circ} C$					
$R_1 / R_2 = e^{\beta (1/T_1 - 1/T_2)} $ at $T_{LD} =$	0° 50° C				
$1/T = A + B(\ln R) + C(\ln R)^3$					
T: temperature in Kelvin					
R: resistance at T in Ohm					



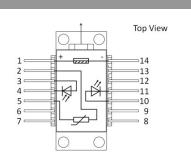
Revision 0.50

SINGLE FREQUENCY LASER DIODES mini ECDL Laser

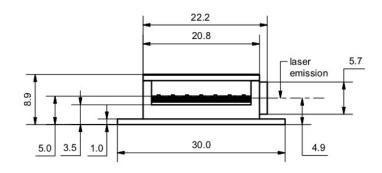



Pin Assignment

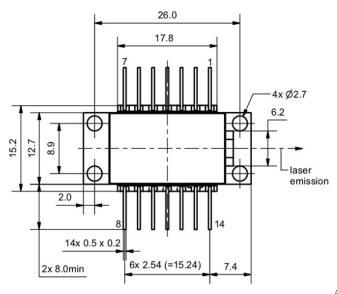
1	Thermoelectric Cooler (+)	14	Thermoelectric Cooler (-)
2	Thermistor	13	Case
3	Photodiode (Anode)	12	not connected
4	Photodiode (Cathode)	11	Laser Diode (Cathode)
5	Thermistor	10	Laser Diode (Anode)
6	not connected	9	not connected
7	not connected	8	not connected



Package Drawings







AIZ-15-0729-0947

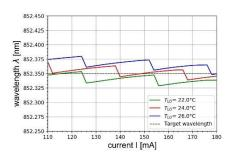


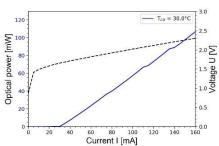
Revision 0.50

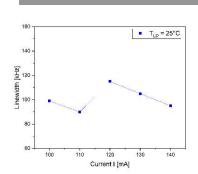
SINGLE FREQUENCY LASER DIODES mini ECDL Laser



Typical Measurement Results



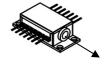




Performance figures, data and any illustrative material provided in this specification are typical and must be specifically confirmed in writing by eagleyard Photonics before they become applicable to any particular order or contract. In accordance with the eagleyard Photonics policy of continuous improvement specifications may change without notice.

Unpacking, Installation and Laser Safety

Unpacking the laser diodes should only be done at electrostatic safe workstations (EPA). Though protection against electro static discharge (ESD) is implemented in the laser package, charges may occur at surfaces. Please store this product in its original package at a dry, clean place until final use. During device installation, ESD protection has to be maintained.





The DFB laser is sensitive against optical feedback, so an optical isolator may be required in order to avoid any disturbance of the emission spectrum. Operating at moderate temperatures on proper heat sinks will contribute to a long lifetime of the diode.

Avoid direct and/or indirect exposure to the free running beam. Collimating and focussing the free running beam with optics as common in optical instruments will increase threat to the human eye.

Performance figures, data and any illustrative material provided in this specification are typical and must be specifically confirmed in writing by eagleyard Photonics before they become applicable to any particular order or contract. In accordance with the eagleyard Photonics policy of continuous improvement specifications may change without notice.







